# Diploma in Video – Part 5 Lesson 5 White balance and Lighting

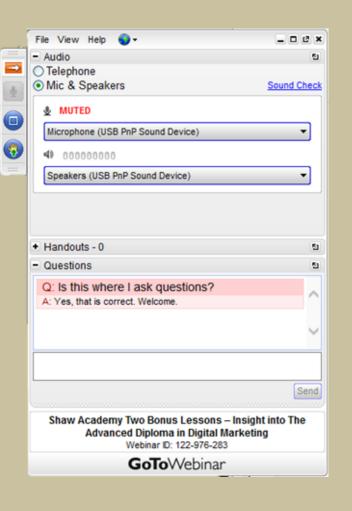
SHAW ACADEMY

Presented by: Adam O'Reilly Course Educator F.E.T.A.C in Digital Media

Happy Halloween



#### Webinar Interaction



- Chat box Type responses to the Educator
- We will have a Q&A at the end of the lesson where you can ask questions



#### Lesson 5



- > Colour Temperature
- > How to set White Balance
- > Colour Theory
- > Understanding light
- > Basic lighting set ups
- ≻ Q & A



#### Why learn about these things?

- Accurately representing colour in our footage
- Visual aids to help tell our story
- Creative ideas
- Produce professional footage



# VIDEO COURSE TOOL KIT

**INCLUDED:** 




Exclusive Starter Pack



Webinar Slides for every lesson



Summary Notes for every lesson



# ONLY €19.99

#### Enhance your learning experience!



#### **Course Competition**

#### Win a Shaw Academy Lifetime Membership



#### Winner will be announced Live during lesson 6



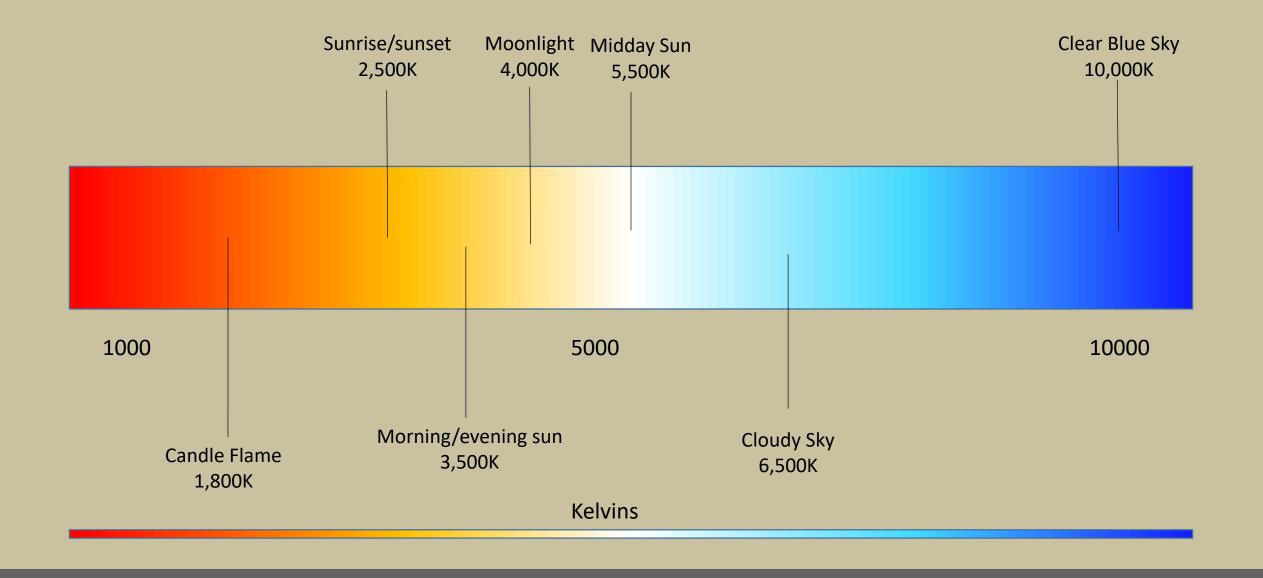




#### What is Colour temperature?


## The temperature of white light

#### What is Colour temperature?



#### Setting WB manually






#### Setting White balance




#### White Balance





#### Setting WB manually









#### Colour Meanings





#### Colour Meanings

Passion Rage Desire Heat Violence Excitement

Energy Warmth Vibrancy Happiness Summer Hope Illness Wisdom Nature Healing Money Jealousy Good Luck Envy

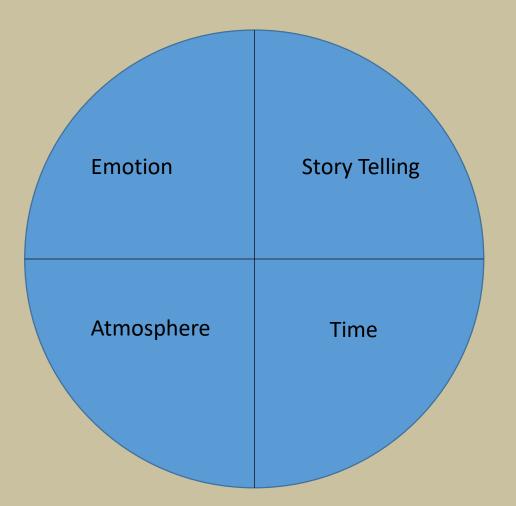
#### Colour Meanings



Elegance Purity Innocence Youth Marriage

Death Mystery Fear Glamorous Extravagance Riches Prosperous

#### How can colour be useful?













#### 1930's Photo colours






#### Emotions

#### Emotion







#### Story telling

## Story Telling






THE CASE AND A RECORD COMPLETE AND A RECORD OF A REPORT OF 

#### Atmosphere

### Atmosphere



## Atmosphere





## How?

- This all comes about?
- Who makes these decisions?
- How do they decide what colours to us?



Directors & Writers + Production Designer + Cinematographer + Costume Designer

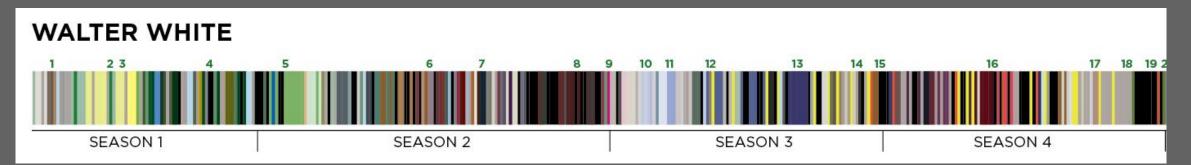
### **Character Colour Palettes**

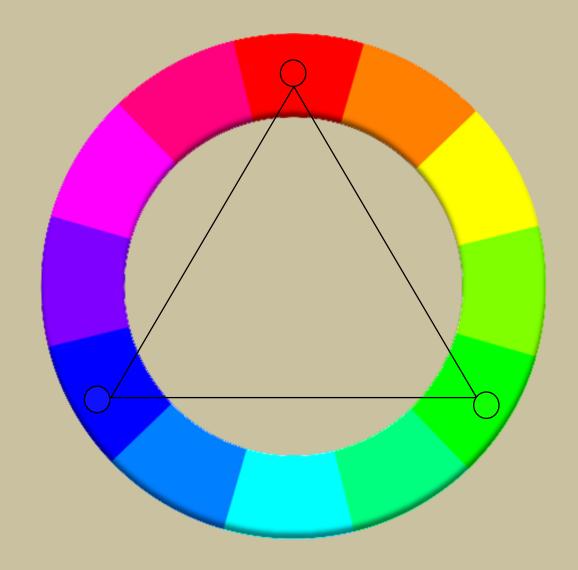




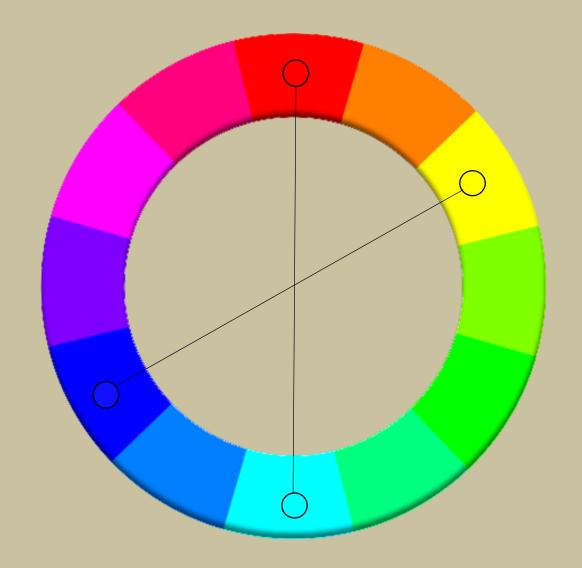
#### Character Colour Palette



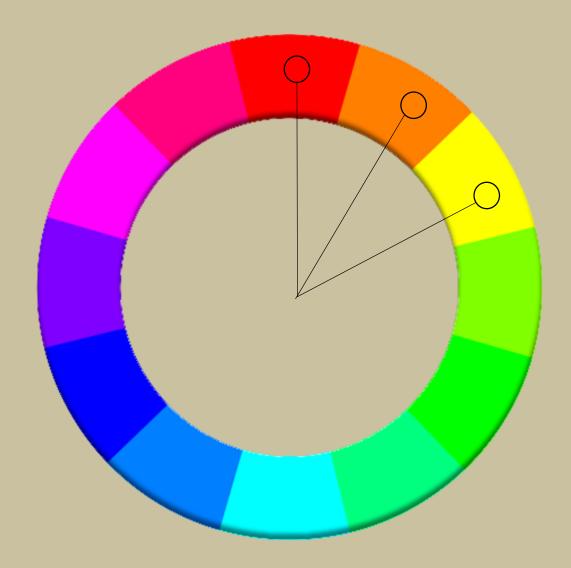




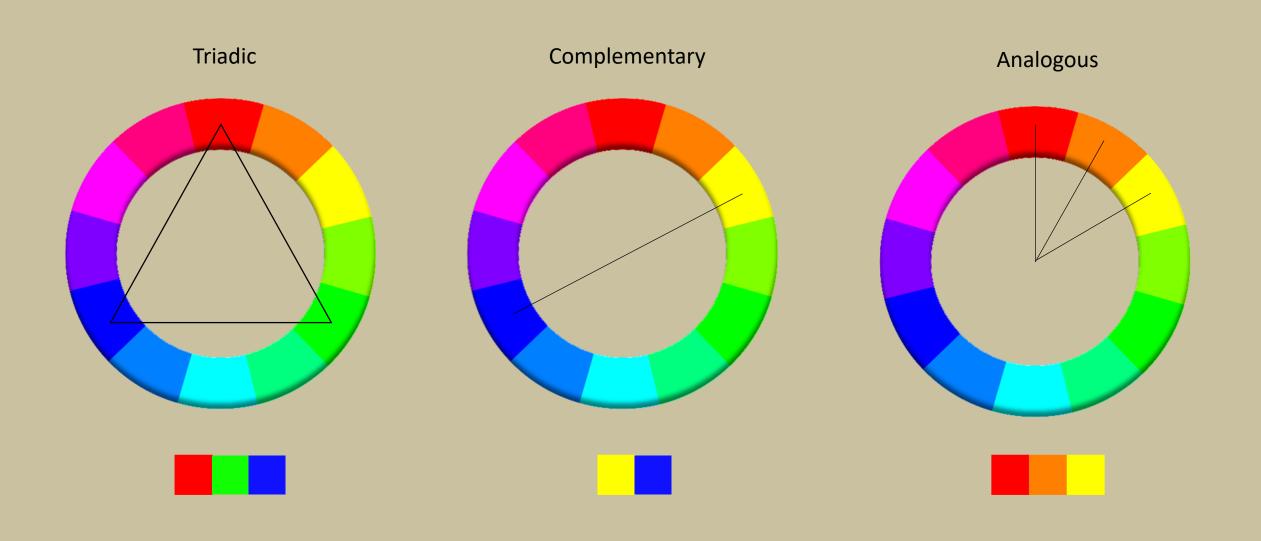
Triadic
---------















## 3 Point Lighting


#### • The Key light

• The Fill light

#### • The Back light

## Key Light

- Main light
- Strongest Light
- Position to the left of the camera




## Key light



## Fill Light

• Fills in Shadows



## Fill Light



## Key + Fill






Fill

## Back Light

- Illuminates Hair & Shoulders
- Separate subject from the background

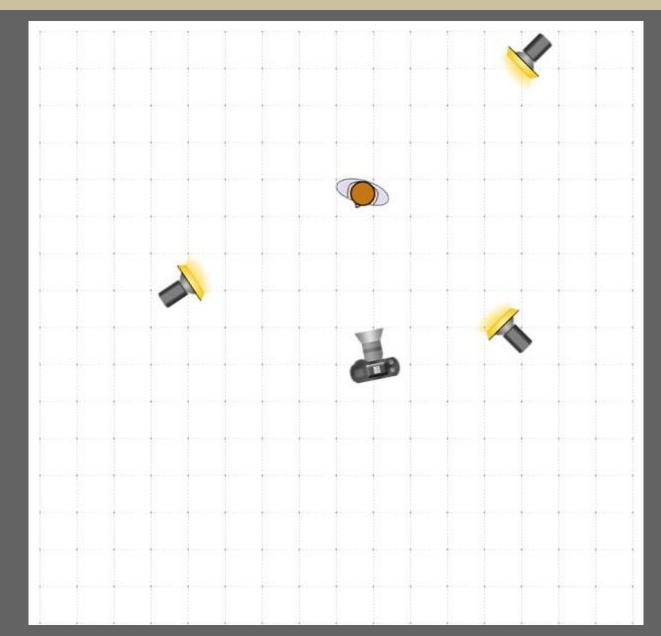


## Back Light






## 3 Point lighting



## Hard light

(Single light source)

- Mystery
- Drama
- Tension
- Atmosphere
- Emotion





### Horror



#### Horror








## Soft Lighting

(Light coming from different directions)

- Soft Shadow on objects
- Flattering light









### onsiderations

/B is the quick alternative

to deconstruct shows you are tching. (Light)

e incorrect WB for effect - to ate mood and atmosphere



#### Summary

- > Colour Temperature
- > How to set White Balance
- > Colour Theory
- > Understanding light
- > Basic lighting set ups

#### Further Learning

To expand upon the subjects covered in todays lesson:


Week 1: Colour Theory (Adv Graphics)

Week 3 + 4: Studio Lighting (Adv Photgraphy)

#### Next Lesson

Taking full controlShooting Fully manual

#### **Rate This Lesson**



After the lesson we will ask you to rate the lesson on a scale of 1 (lowest) to 5 (highest).

#### **Social Media**





https://www.facebook.com/shawacademy

https://twitter.com/shawacademy

https://youtube.com/shawacademy

# **QUESTION TIME**

#### See you back for Lesson 6 Shooting Video Manually



www.facebook.com/shawacademy

🤇 @shawacademy 🔰

